

# HOW TO JOIN A NEW COLOUR AND WORK AWAY THE TAIL AT THE SAME TIME AT THE SAME TIME I am demonstrating how to join a new colour in

I am demonstrating how to join a new colour in a granny square, but the technique is the same for joining a new colour at the beginning of a row.



Written in US crochet terms.







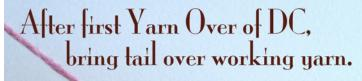














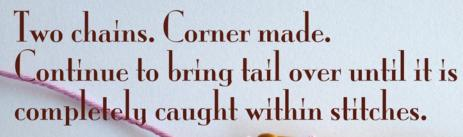






Complete DC (two DC made). Tail over working again.







As you can see, all you have to do is bring the tail of the new colour OVER the working yarn, thereby catching it within the starting chain and following stitches. In stead of two tails to weave in for each colour, you now only have one. :-)